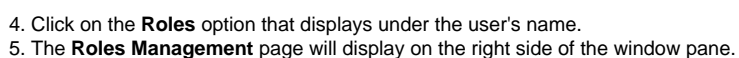
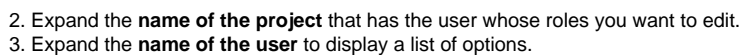
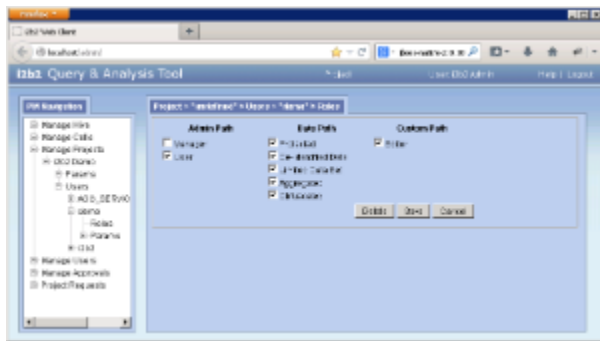


Steps to edit user roles

1. In the Navigation panel, expand **Manage Projects** to display a list of projects.





6. Check off the highest level of access this user can have for this project. This will remove any roles above it.
7. Click on **Save** to save the changes.